

# Steel Trench Bridge - 1800mm



### **Item Description:**

Aluminium trench bridge, for safe crossing of ditches and canals, galvanized steel frame, with access ramp for wheelchairs, prams, etc. floor cover of anti- slip aluminium checker plate (4/5mm) and skirting of aluminium square section and firmly bolted to the supporting construction. The side rails are equipped with red- white- red reflecting stripes. Both railing can be folded down for space- saving transport and storage. This ditch bridge complies with the workplace and ZTV-SA ordinace. Load: 200 kg/ m², Width: 1.00 m, Length: 1.80 m

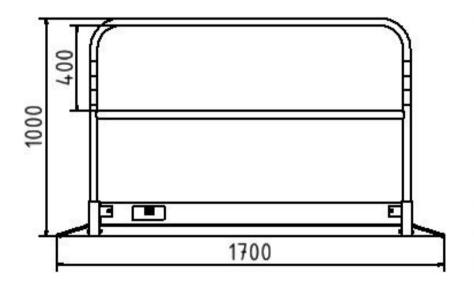
### **Designated Purpose:**

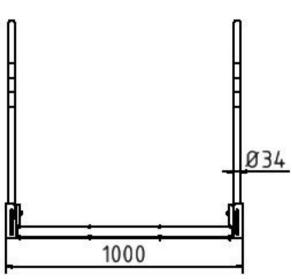
For the application for work in infrastructure building

# **Technical Specifications:**

weight: 54,00 kg/pc material: S235 JR & aluminium

surface:







# Steel Trench Bridge - 2300mm



### **Item Description:**

Aluminium trench bridge, for safe crossing of ditches and canals, galvanized steel frame, with access ramp for wheelchairs, prams, etc. floor cover of anti- slip aluminium checker plate (4/5mm) and skirting of aluminium square section and firmly bolted to the supporting construction. The side rails are equipped with red- white- red reflecting stripes. Both railing can be folded down for space- saving transport and storage. This ditch bridge complies with the workplace and ZTV-SA ordinace. Load: 200 kg/ m², Width: 1.00 m, Length: 2.30 m

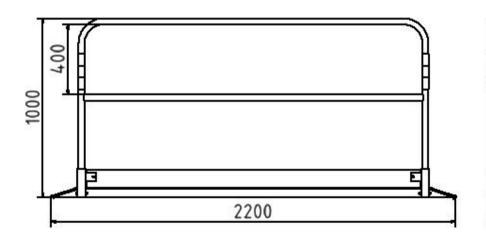
# **Designated Purpose:**

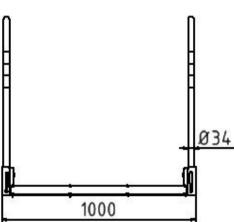
For the application for work in infrastructure building

# **Technical Specifications:**

weight: 67,00 kg/pc material: S235 JR & aluminium

surface:







# Steel Trench Bridge - 2800mm



# **Item Description:**

Aluminium trench bridge, for safe crossing of ditches and canals, galvanized steel frame, with access ramp for wheelchairs, prams, etc. floor cover of anti- slip aluminium checker plate (4/5mm) and skirting of aluminium square section and firmly bolted to the supporting construction. The side rails are equipped with red- white- red reflecting stripes. Both railing can be folded down for space- saving transport and storage. This ditch bridge complies with the workplace and ZTV-SA ordinace, Load: 200 kg/ m², Width: 1.00 m, Length: 2.80 m

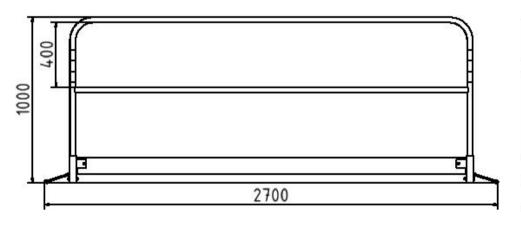
### **Designated Purpose:**

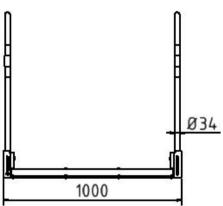
For the application for work in infrastructure building

# **Technical Specifications:**

weight: 79,00 kg/pc material: S235 JR & aluminium

surface:







# Steel Trench Bridge - 3300mm



# **Item Description:**

Aluminium trench bridge, for safe crossing of ditches and canals, galvanized steel frame, with access ramp for wheelchairs, prams, etc. floor cover of anti- slip aluminium checker plate (4/5mm) and skirting of aluminium square section and firmly bolted to the supporting construction. The side rails are equipped with red- white- red reflecting stripes. Both railing can be folded down for space- saving transport and storage. This ditch bridge complies with the workplace and ZTV-SA ordinace, Load: 200 kg/ m², Width: 1.00 m, Length: 3.30 m

#### **Designated Purpose:**

For the application for work in infrastructure building

#### **Technical Specifications:**

weight: 92,00 kg/pc

material:

S235 JR & aluminium

surface:

